

Counter Prep Station

2 Drawer Matchbox + Solid Worktop



Blast Chill (BC)

A BC option is available in one or both Drawers for added functionality

VCM2/CW

Standard Castors (C) Solid Worktop (W)

Hydrocarbon R600a Refrigerant

(also available in HFC R404a)



'B' Energy Rating in Freezer Mode

'A' Energy Rating in Fridge Mode (Consumption 307 kWh/annum)

Under Counter Prep Station

2 Drawer Matchbox + Cover Top



VCM2/CT

Standard Castors (C)
Cover top (T)

Blast Chill (BC)

A BC option is available in one or both Drawers for added functionality

Storage Capacity

Gastronorm (GN) Pans 4 x 1/1 GN 100 mm Deep or equivalent (per Drawer)

Maximum Weight

40 kg of Food (per Drawer)

Volume

86 Litres (per Drawer)

Applications

- Highly ergonomic storage solution, right at the point of use
- Matchbox Drawers provide access
 from both sides of a central island unit
- Ideal for meat, deli and dessert prep
- Perfect storage for garnish and 'mise en place' generally

Temperature Flexibility

Foods can be stored at the optimum set point anywhere in the range



Climate Testing

Tested to Climate Class 4
(30°C & 55% relative humidity)
for temperature and energy
consumption and to Climate
Class 5 (40°C & 40% relative
humidity) for temperature

Electrical

Mains Supply 230 Vac 50 Hz

Power Socket (included)
Correct 2 or 3 Pin Plug
fitted for each country

Mains Lead (included)

2 Metre Coiled Lead

MATCHBOX PREP STATION - COUNTER & UNDER COUNTER - VCM2 SERIES



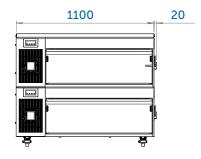
Plan View

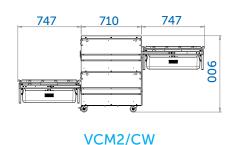
2 Drawer Matchbox Prep Station (VCM2) with Open Drawer

1100 20

Elevation

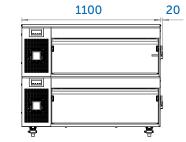
2 Drawer Matchbox Counter Prep Station (VCM2) Standard Castors (C) Solid Worktop (W)

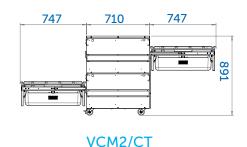




Under Counter Prep Station (VCM2)
Standard Castors (C)
Cover Top (T)

2 Drawer Matchbox





Tops

Double

Drawer

Module

Bases









OPTIONS (Note: due to rounding differences, the dimensions for Drawer Module + Top + Base may vary by 1 mm compared to the dimensions shown below)

Counter 2 Drawer Matchbox Specifications

MATCHBOX + SOLID WORKTOP (W)	High Castor Base (HC)		Standard Castor Base (C)		Small Castor Base (SC)		Rollers & Feet Base (R)		Small Rollers & Feet Base (SR)		Locking Roller Base (L)		Small Locking Roller Base (SL)	
Finished Height	971 mm	VCM2/HCW	900 mm	VCM2/CW	879 mm	VCM2/SCW	855 mm	VCM2/RW	845 mm	VCM2/SRW	855 mm	VCM2/LW	845 mm	VCM2/SLW
Load Bearing Capacity	230 kg		300 kg	V CIMIZ/CVV	300 kg		225 kg		225 kg		225 kg		225 kg	

Under Counter 2 Drawer Matchbox Specifications

MATCHBOX + COVER TOP (T)	High Castor Base (HC)		Standard Castor Base (C)		Small Castor Base (SC)		Rollers & Feet Base (R)		Small Rollers & Feet Base (SR)		Locking Roller Base (L)		Small Locking Roller Base (SL)	
Finished Height	962 mm	VCM2/HCT	891 mm	VCM2/CT	870 mm	VCM2/SCT	846 mm	VCM2/RT	836 mm	VCM2/SRT	846 mm	VCM2/LT	836 mm	VCM2/SLT
Load Bearing Capacity	0 kg		0 kg	VCIVIZ/C1	0 kg	VCIVIZ/3CT	0 kg		0 kg		0 kg		0 kg	